MAHARASHTRA STATE BOARD OF TECHNICAL EDUCATION, MUMBAI

TEACHING AND EXAMINATION SCHEME FOR POST S.S.C. DIPLOMA COURSES

COURSE NAME: DIPLOMA IN COMPUTER TECHNOLOGY

COURSE CODE: CM

DURATION OF COURSE: 6 SEMESTERS WITH EFFECT FROM 2012-13

SEMESTER: SIXTH DURATION: 16 WEEKS

PATTERN: FULL TIME - SEMESTER SCHEME: G

	CHITCHE () COMMIND (C															
				TE	ACHI	NG			EXA	MINAT	ION SO	СНЕМЕ	2			
SR. NO.	SUBJECT TITLE	Abbrevi ation	SUB CODE	S	CHEM	Œ	PAPER	TH ((1)	PR	(4)	OR	. (8)	TW	(9)	SW (17600)
110.		ation	CODE	TH	TU	PR	HRS.	Max	Min	Max	Min	Max	Min	Max	Min	(17000)
1	Management \$	MAN	17601	03			1&1/2	50#*	20	-						
2	Software Testing	STE	17624	03		02	03	100	40	50#	20			25@	10	
3	Advanced Java Programming β	AJP	17625	03		04	02	100#*	40	50#	20			50@	20	
4	Elective (Any One)															
	Object Oriented Modeling and Design	OOM	17630	03		02	03	100	40	I				25@	10	50
	Advanced Database Management	ADM	17631	03		02	03	100	40	-				25@	10	
5	Linux Programming	LPR	17816	01		04		1		50#	20			25@	10	
6	Industrial Project β	IPR	17817			04		1				50#	20	50@	20	
7	Entrepreneurship Development β	EDE	17818	01	01									25@	10	
			TOTAL	14	01	16		350		150		50		200		50

Student Contact Hours Per Week: 31 Hrs.

THEORY AND PRACTICAL PERIODS OF 60 MINUTES EACH.

Total Marks: 800

@- Internal Assessment, # - External Assessment,

No Theory Examination, \$ - Common to all branches, #* Online Examination,

β - Common to CO/IF/CW/CD

Abbreviations: TH-Theory, TU-Tutorial, PR-Practical, OR-Oral, TW-Term Work, SW-Sessional Work.

- > Conduct two class tests each of 25 marks for each theory subject. Sum of the total test marks of all subjects is to be converted out of 50 marks as sessional work (SW).
- > Progressive evaluation is to be done by subject teacher as per the prevailing curriculum implementation and assessment norms.
- > Code number for TH, PR, OR and TW are to be given as suffix 1, 4, 8, 9 respectively to the subject code.

Course Name: All Branches of Diploma in Engineering / Technology

Course Code: EJ/EN/ET/EX/EV/IC/IE/IS/MU/DE/ME/PG/PT/AE/CE/CS/CR/CO/CM/IF/

CW/EE/EP/EUCH/CT/PS/CD/ED/EI/CV/FE/IU/MH/MI/TX/TC/FG

Semester : Sixth for EJ/EN/ET/EX/EV/IC/IE/IS/MU/DE/ME/PG/PT/AE/CE/CS/CR/

CO/CM/IF/CW/EE/EP/EU/CH/CT/PS/TX/TC/FG and Seventh for

MH/MI/CD/ED/EI/CV/FE/IU

Subject Title: Management

Subject Code: 17601

Teaching and Examination Scheme:

Teac	ching Scl	neme			Examinati	on Scheme		
TH	TU	PR	PAPER HRS	TH	PR	OR	TW	TOTAL
03			1&½	50#*		-1	-	50

NOTE:

- > Two tests each of 25 marks to be conducted as per the schedule given by MSBTE.
- > Total of tests marks for all theory subjects are to be converted out of 50 and to be entered in mark sheet under the head Sessional Work (SW).

Rationale:

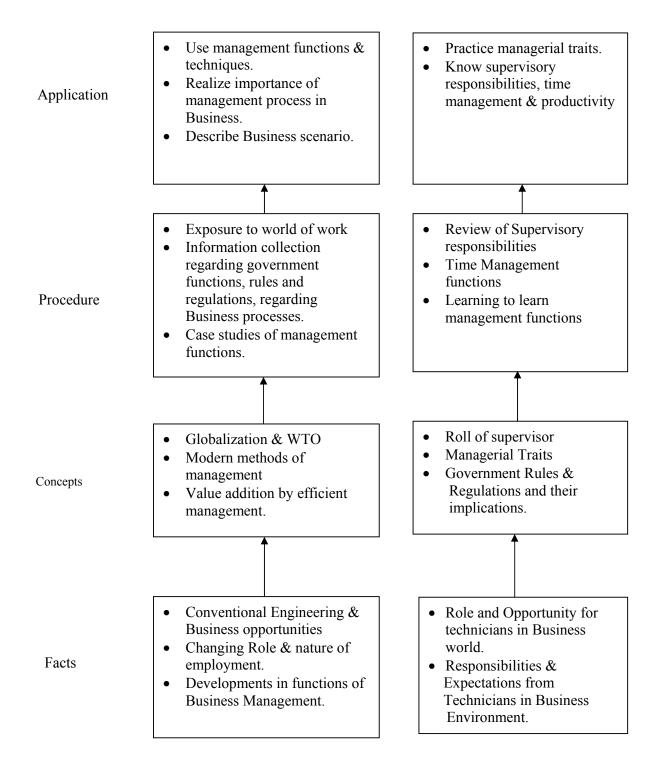
Management concepts are universal and it is a multidisciplinary subject. They are equally applicable to different types industries like Manufacturing, Service and Trade as well as different kind of business activities like industry, army, school, hospital, retail shops etc. Also, at the end of diploma course polytechnic students are expected to enter in to the Industrial Environment. This environment is altogether different and new to the students. A proper introduction and understanding of management fundamentals is therefore essential for all these students.

Contents of the this subject will enable the students to address various issues related to human resource, finance, materials, legislations etc. by use of basic principles of management. This will ensure that students will play their role effectively to enhance the quality of business output in total.

Objective:

The students will able to:

- 1. Get familiarized with environment related to business processes.
- 2. Know the management aspects of the organisations.
- 3. Understand Role & Responsibilities of a Diploma engineer.
- 4. Understand importance of quality improvement techniques.
- 5. Appreciate need and importance of safety in industries.
- 6. Understand process of Industrial finance and its management.
- 7. Know the latest trends in industrial management.



Contents: Theory

Topic and Contents	Hours	Marks
Topic 1: Overview of Business		
Specific Objectives > State various business types and sectors > Describe importance of globalisation		
 1.1. Types of Business Service Manufacturing Trade 1.2. Industrial sectors Introduction to 		
 Engineering industry Process industry Textile industry Chemical industry Agro industry 	02	04
 IT industry Banking, Insurance, Retail, Hospitality, Health Care 1.3 Globalization Introduction Advantages & disadvantages with respect to India 		
Topic 2: Management Process Specific Objectives ➤ State various management principles ➤ Describe different management functions 2.1 What is Management? • Evolution • Various definitions of management • Concept of management • Levels of management • Administration & management • Scientific management by F.W.Taylor 2.2 Principles of Management (14 principles of Henry Fayol) 2.3 Functions of Management • Planning • Organizing • Directing • Controlling • Decision Making Topic 3: Organisational Management	08	08
 Specific Objectives Compare different forms of organisation, ownership for a specific business Describe types of departmentation 3.1 Organization: Definition 	08	08

G. · · · ·		
• Steps in organization		
3.2 Types of organization		
• Line		
• Line & staff		
• Functional		
• Project		
3.3 Departmentation		
By product		
By process		
By function		
3.4 Principles of Organisation		
Authority & Responsibility		
• Span of Control		
<u> </u>		
Effective Delegation Palary as a stability and flowibility.		
Balance ,stability and flexibility		
• Communication		
3.5 Forms of ownership		
Proprietorship		
Partnership		
• Joint stock		
Co-operative Society		
Govt. Sector		
Topic 4: Industrial Safety and Legislative Acts		
Specific Objectives		
Describe types of accidents & safety measures		
> State provisions of industrial acts.		
4.1 Safety Management		
Causes of accidents		
Types of Industrial Accidents	08	06
Preventive measures		
Safety procedures		
4.2 Industrial Legislation - Necessity of Acts		
Important Definitions & Main Provisions of following acts:		
Indian Factory Act		
Workman Compensation Act		
Minimum Wages Act		
Topic 5: Financial Management (No Numerical)		
Specific Objectives		
Explain functions of financial management		
State the sources of finance & types of budgets.		
Describe concepts of direct & indirect taxes.		
5.1 Financial Management- Objectives & Functions	08	08
5.2 Capital Generation & Management		
Types of Capitals - Fixed & Working		
Sources of raising Capital - Features of Short term, Medium Term &		
Long Term Sources		
5.3 Budgets and accounts		
Types of Budgets		
-75-01 24 24 25-00	l .	

5

 Labour Budget - Sample format Profit & Loss Account & Balance Sheet - Meaning, sample format, meaning of different terms involved. 		
5.4 Meaning & Examples of - Excise Tax		
Service Tax		
• Income Tax		
Value Added Tax		
Custom Duty		
Topic 6: Materials Management (No Numerical)		
Specific Objectives		
Describe concept of inventory, ABC analysis & EOQ.		
Describe purchase functions & procedures		
> State features of ERP & MRP		
6.1 Inventory Concept, its classification, functions of inventory		
6.2 ABC Analysis - Necessity & Steps	00	00
6.3 Economic Order Quantity Concept, graphical representation, determination of EOQ	08	08
6.4 Standard steps in Purchasing		
6.5 Modern Techniques of Material Management		
Material Resource Planning (MRP) - Functions of MRP, Input to MRP,		
Benefits of MRP		
 Enterprise Resource Planning (ERP) - Concept, list of modules, 		
advantages & disadvantages of ERP		
•		
Topic 7: Quality Management		
Specific Objectives		
> State Principles of Quality Management > Describe Medern Technique & Systems of Quality Management		
Describe Modern Technique & Systems of Quality Management 7.1 Magning of Quality		
7.1 Meaning of Quality Quality Management System - Activities, Benefits		
Quality Control - Objectives, Functions, Advantages		
Quality Circle - Concept, Characteristics & Objectives	06	08
Quality Assurance - Concept, Quality Assurance System		
7.2 Meaning of Total Quality and TQM		
Components of TQM - Concept, Elements of TQM, Benefits		
7.3 Modern Technique & Systems of Quality Management like Kaizen,5'S',6		
Sigma 7.4 ISO 9001:2000 - Benefits, Main clauses.		
·	40	=0
Total	48	50

Learning Resources:

Books:

Sr. No	Author	Name of Book	Publisher
01	Dr. O.P. Khanna	Industrial Engineering & Management	Dhanpat Rai & Sons New Delhi
02	Banga & Sharma	Industrial Engineering & Management	Khanna Publication
03	Dr. S.C. Saksena	Business Administration & Management	Sahitya Bhavan Agra
04	W.H. Newman E. Kirby Warren Andrew R. McGill	The process of Management	Prentice- Hall

E Source:

nptel.iitm.ac.in

http://iete-elan.ac.in/subjects/amIndustrialMgmt.htm

Course Name : Computer Engineering Group

Course Code : CO/CD/CM

Semester : Sixth for CO/CM and Seventh for CD

Subject Title : Software Testing

Subject Code : 17624

Teaching and Examination Scheme:

Teac	hing Sch	neme			Examinati	on Scheme		
TH	TU	PR	PAPER HRS	TH	PR	OR	TW	TOTAL
03		02	03	100	50#		25@	175

NOTE:

- > Two tests each of 25 marks to be conducted as per the schedule given by MSBTE.
- > Total of tests marks for all theory subjects are to be converted out of 50 and to be entered in mark sheet under the head Sessional Work (SW).

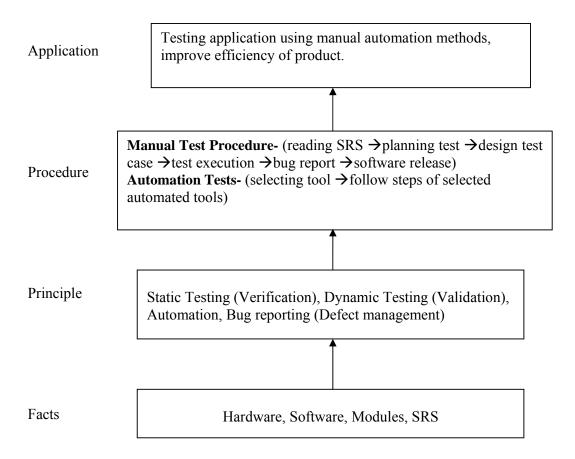
Rationale:

The complexity and size of today's software makes writing secure, bug-free code is extremely difficult, in such a situation testing of software before release is very essential. Software testing can be considered as "Quality Gate" which will pass / release only quality software. Students will learn how to find bugs/errors in any computer program, how to plan an effective test approach, how to clearly report findings and to tell when software is ready to release. Also it introduces various levels and types of testing so that students will be able to practically apply appropriate testing method on application. It also covers manual testing as well as expanding manual test efforts with various automation tools.

Objectives:

Students will be able to:

- > Understand how software testing fits into the software development process.
- Learn various types and levels of software testing.
- > Develop the skills to find bugs in any type of software.
- Learn how to effectively plan tests, communicate the bugs you find.
- ➤ Use your new testing skill to test not just the software but also the product specification, the raw code and even the user's manual.
- ➤ Understand STLC, test planning, test case writing and testing execution and defect management.
- > Understand the various automated testing tools to improve testing efficiency.



Theory:

Topic No.	Contents	Hours	Marks
1	Basics of Software Testing Objectives: ➤ Understand the concept of Software Testing ➤ Understand the importance of Quality Software 1.1 Software Quality, Definition of Software Testing, Role of Testing 1.2 Failure, Error, Fault, Defect, Bug Terminology 1.3 Objectives of Testing 1.4 Test Case 1.5 When to Start and Stop Testing of Software (Entry and Exit Criteria) 1.6 Skills for Software Tester 1.7 Quality Assurance, Quality Control, Verification and Validation, V Model	04	10
2	Types of Testing Objectives: > Understand the basic types of testing for software. > Differentiate White box and Black box testing 2.1 White Box Testing: Classification of White Box Testing 1. Static Testing- Inspections, Structured Walkthroughs, Technical Review 2. Structural Testing-Code Functional Testing, Code Coverage Testing, Code Complexity Testing 2.1 Black Box Testing: Techniques for Black Box Testing Requirement Based Testing, Positive and Negative Testing, Boundary Value Analysis, Decision Tables, Equivalence Partitioning, User Documentation Testing, Graph Based Testing. Sample Examples on White and Black Box Testing.	08	20
3	Levels of Testing and Special Tests Objectives: ➤ Understand the various levels of testing. ➤ Understand some of special tests. 3.1 Unit Testing: Driver, Stub 3.2 Integration Testing: Decomposition Based Testing - Top-Down Integration, Bottom-Up Integration, Bi-Directional Integration, Incremental Integration, Non-Incremental Integration 3.3 System Testing: Recovery Testing, Security Testing, Performance Testing, Load Testing, Stress Testing, Usability Testing, Compatibility Testing 3.4 Acceptance Testing: Acceptance criteria, Alpha Testing an Beta Testing 3.5 Special Tests: Smoke Testing and Sanity Testing, Regression Testing, Usability Testing, GUI Testing, Object Oriented Application Testing: Client-Server Testing, Web based Testing	12	24
4	Test Management Objectives: ➤ Design and execute test cases. ➤ Understand the Test Report Process for recommending the product Understand the process of test planning.	12	20

	➤ Identify resources for test plan implementation and decide		
	the staffing for release.		
	4.1 Test Planning: Preparing a Test Plan, Scope Management,		
	Deciding Test Approach, Setting Up Criteria for Testing,		
	Identifying Responsibilities, Staffing, Training Needs, Resource		
	Requirements, Test Deliverables, Testing Tasks		
	4.2 Test Management: Choice of Standards, Test Infrastructure		
	Management, Test People Management, Integrating with Product		
	Release		
	4.3 Test Process: Base Lining a Test Plan, Test Case Specification,		
	Update of Traceability		
	4.4 Test Reporting: Recommending Product Release. Matrix,		
	Executing Test Cases, Collecting and Analyzing Metrics,		
	Preparing Test Summary Report		
	Defect Management		
	Objectives:		
	➤ Find, handle and report defect by using standard technique.		
5	Understand the Defect life cycle.	06	14
3	5.1 Introduction, Defect Classification, Defect Management Process	00	14
	5.2 Defect Life Cycle, Defect Template		
	5.3 Estimate Expected Impact of a Defect, Techniques for Finding		
	Defects, Reporting a Defect		
	Testing Tools and Measurements		
	Objectives:		
	Understand the shortcomings of manual testing.		
	Understand the use of automated test tools.		
	6.1 Limitations of Manual Testing and Need for Automated Testing		
	Tools		
(6.2 Features of Test Tool: Guideline for Static and Dynamic Testing	06	10
6	Tool	06	12
	6.3 Advantages and Disadvantages of Using Tools		
	6.4 Selecting a Testing Tool		
	6.5 When to Use Automated Test Tools, Testing Using Automated		
	Tools		
	6.6 What are Metrics and Measurement: Types of Metrics, Project		
	Metrics, Progress and Productivity Metrics		
	Total	48	100
	Total	70	100

List of Practicals:

Sr. No.	Title of Experiments			
1	Software testing concept, types & methods.	02		
2	Study system specification & designing test cases for Inventory & purchase order management.	02		
3	Design test cases for college admission form	02		
4	Design and write test cases for simple simple calculator application.	02		
5	design test cases for Social site (Twitter, Facebook) login form	02		

6	Design a set of test cases Pertaining to usage of mobile phone.	02
7	Design test cases for Notepad (MS Window based) Application.	04
8	Design test cases for MS-Paint application.	04
9	Design test cases for Withdrawn of amount from ATM Machine.	04
10	Using an Automated/ computerised tool, Atomizing and running test cases for WordPad (MS Windows based).	04
11	Implement test cases for MS Word application using an Automation Tool.	04
	Total	32

NOTE: All above Practicals may be performed on Windows or Linux Platform, using the tools mentioned in Table 2 Testing Softwares below.

Learning Resources:

1. Books:

Sr. No.	Author	Title	Publisher
1	Srinivasan Desikan Gopalaswamy Ramesh	Software Testing: Principles and Practices	PEARSON
2	M. G. Limaye	Software Testing: Principles, Techniques and Tools	Tata McGraw-Hill
3	Naresh Chauhan	Software Testing: Principles and Practices	Oxford

2. Testing Softwares:

Sr. No	Testing Tool	Types of Tools
1	Selenium	Freeware
2	Mantis Bug Tracker	Freeware
3	IBM Rational Functional Tester	Freeware
4	MS-Excel	Commercial
5	Bugzila	
6	Test Director	

Note: Other possible available testing tools can be used at institute level.

3. Web Resources:

- 1. http://www.selenium.com
- 2. http://en.wikipedia.org/wiki/Test automation
- 3. http://en.wikipedia.org/wiki/Software_testing#Testing_tools
- 4. http://www.softwaretestingsoftware.com

'G' Scheme

Course Name: Computer Engineering Group

Course Code: CO/CM/CW/IF/CD

: Sixth for CO/CM/CW/IF and Seventh for CD Semester

Subject Title: Advanced Java Programming

Subject Code: 17625

Teaching and Examination Scheme

Teaching Scheme					Examinati	on Scheme		
TH	TU	PR	PAPER HRS	TH	PR	OR	TW	TOTAL
03		04	02	100#*	50#	-	50@	200

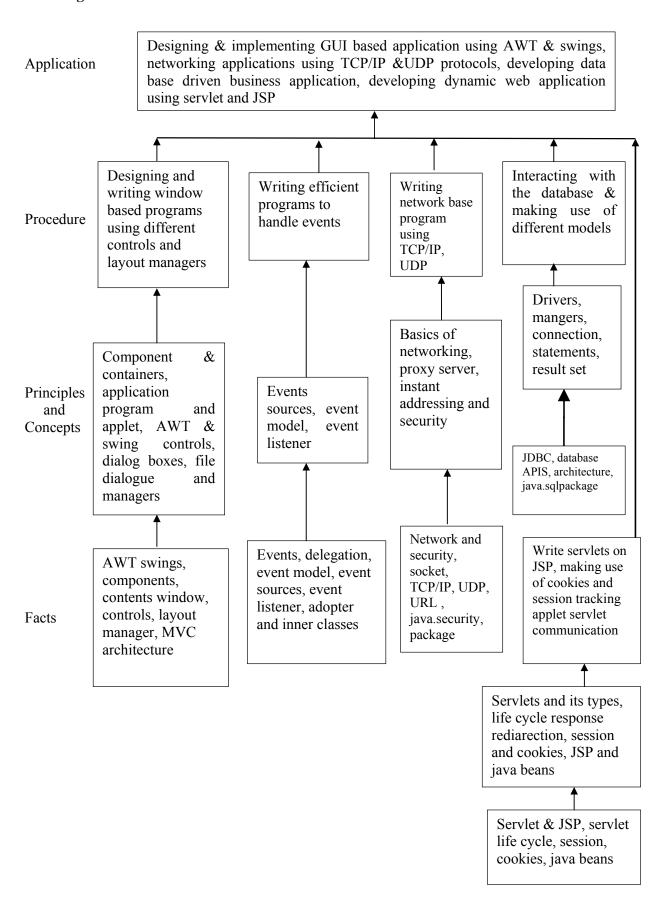
Rationale:

Now days, Internet has touched every aspect of life. If we are not connected to internet, it is like we are nowhere. Online presence is a must for businesses. If your enterprise is not online, you are far behind. Web presence has dominated the businesses worldwide.

Java technology is more suitable for web applications development. It has market dominance in the development of online applications. Java is the preferred choice of the programmers and the enterprises globally.

This subject will equip the students with the required knowledge and the skill needed for the development of robust, powerful and scalable enterprise level web applications. It gives students hands-on experience on GUI Technologies viz. AWT and Swings, event handling mechanisms and network programming. Security issues are also taken into considerations.

The most important aspect of web applications - Database Interaction - is also nicely covered. The performance critical areas of the online applications which the Java technology deals with the ease and in a flexible manner by the use of advanced server side components - servlets are also systematically covered. The students will be able to understand the concepts like servlet chaining, filtering, sessions, cookies and the most important Applet - Servlet communication. Students will also learn the JSP and the Java Beans.



Contents: Theory

Topic No.	Name of the Topic	Hours	Marks
01	 Introduction to Abstract Windowing Toolkit(AWT) & Swings Specific Objective To design & develop Graphical user interface (GUI) programs using AWT and swing component. To arrange the GUI components using different layout managers. 1.1 Component, container, window, frame, panel. 1.2 Creating windowed programs & applets. 1.3 AWT controls & layout managers	16	24
02	Event Handling Specific Objective ➤ To write event driven programs using the delegation event model. ➤ To write programs using adapter classes & the inner classes. 2.1 The delegation Event Model Event sources, Event listeners, Event classes. The Action Event class, The Component Event class, the Container Event class, the Focus Event class, the Item Event class, the Key Event class, the Mouse Event class, the Text Event class, the Window Event class. 2.2 Adapter classes 2.3 Inner classes 2.4 Event listener interfaces The ActionListener Interface, the ComponentListener Interface, the ContainerListener Interface, the FocusListener Interface, the ItemListener Interface, the KeyListener Interface, the MouseListener Interface, the WindowsListener Interface, the WindowsListener Interface, the WindowsListener Interface, the WindowsFocusListener Interface	10	20

	Total	48	100
05	 Servlets & JSP Specific Objectives: ➤ To write web based applications using servlets, JSP and Java Beans. ➤ To write servlet for cookies and session tracking. 5.1 Servlet Type of Servlet, Servlet life cycle. 5.2 Using servlets, response redirection. 5.3 Basic concepts of sessions, cookies & session tracking 5.4 Introduction to servlet chaining & filters, Introduction to applet servlet communication. 5.5 JSP, expression, directives& declarations, Life cycle of a JSP page TLD & JSTL, Java beans. 	08	20
04	 Interacting with Database Specific Objective: ➤ To create database driven business applications using the database API'S two tier and three tier models and the Java.Sql package 4.1 JDBC, ODBC, & Other APIS JDBC two tier & three tier models 4.2 Connecting to Database Driver Interface, Driver Manager class, Connection Interface, Statement Interface, the java.sql.package Establishing connection & retrieving information Resultset interface. 	06	20
03	Networking & Security Specific Objective: ➤ To learn the Java's built in support for network programming. ➤ To write program to demonstrate connectivity through software SOCKETS, TCP, ISP, URL and the Java security package. 3.1 Basics of Networking Socket, IP, TCP, UDP, Proxy Server, Internet Addressing 3.2 The InetAddress Class Factory methods Instance methods 3.3 TCP/IP Sockets Socket, Server Socket, methods 3.4 URL URL Connection, http, URL Connection methods, creating & using TCP/IP client & server 3.5 Security with Java: Theoretical introduction to java.security Package Permission class Policy class	08	16

List of Practical:

Sr. No.	Title of Experiment	No. of Hours
1	Write a program to design a form using the components textfield, label, checkbox, button, list.	2
2	Write a program to demonstrate the use of Border layout showing four buttons at four sides of an applet with captions left, right, top and bottom.	2
3	Write a program using AWT to create a menubar in a frame where menubar contains menu items such as File, Edit, View and the submenu under the File menu item should contain New and Open	2
4	Write a program using swing to display a JcomboBox in an applet with the items – cricket, football, hockey, tennis	2
5	Write a program to create a Jtree and recognize mouse clicks on it.	4
6	Write a program to create a JTable On JApplet Window.	4
7	Write a program to display the key pressed on Applet Window.	4
8	Write a program to perform addition of two nos. make use of textfield and button.	4
9	Write a program making use of Adapter class.	4
10	Write a program to retrieve hostname and IP Address in InetAddress class.	4
11	Write a program to use URL connection class and display 1) Protocol 2) HostName 3) PortNumber 4) File Name.	4
12	Write a program that demonstrates TCP/IP based communication between Client and Server. Client send "HELLO" to Server and Server replies "HI" to Client.	4
13	Write a program to send data to Table "XYZ" in database using prepared statement and retrieve data from same Table "XYZ" and display on screen.	4
14	Write a Servlet to display the user name and password accepted from the client.	4
15	Write a Servlet for demonstrating the concept of Session and Cookie.	4
16	Write a simple Program to design a login JSP pages.	4
17	Mini Project	8
	Total Hours	64

Learning Resources:

Books to be referred:

Sr. No	Author	Title	Publisher
1	Herbert Sheild	Complete Reference	Tata McGraw
2	Kogent learning Solution	Advance JAVA	DreamTech Press
3	Sharnam Shah & Vaishali Shah	Java EE6 for Beginners	SPD
4	Kogent learning Solution	Java Server Programming Black Book	DreamTech Press

Practical Contents:

Student will install the following software under the guidance of their Teacher.

- 1) JDK 1.5 or higher, JRE (JAVA SOFTWARE)
- 2) NetBeans (or any IDE)
- 3) Database (any one)
- 4) Tomcat web Server
- 5) Special attention on Servlet and JSP from Projects point of view.

Course Name: Diploma in Computer Technology

Course Code : CM
Semester : Sixth

Subject Title: Object Oriented Modeling and Design (Elective)

Subject Code: 17630

Teaching and Examination Scheme:

Tea	ching Sc	heme	Examination Scheme					
TH	TU	PR	PAPER HRS	TH	PR	OR	TW	TOTAL
03		02	03	100			25@	125

NOTE:

> Two tests each of 25 marks to be conducted as per the schedule given by MSBTE.

> Total of tests marks for all theory subjects are to be converted out of 50 and to be entered in mark sheet under the head Sessional Work (SW).

Rationale:

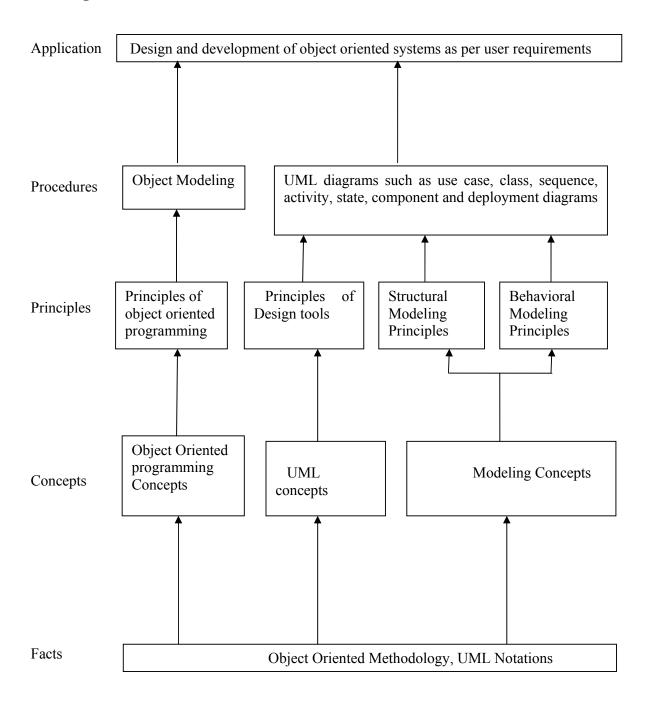
Modeling plays an important role in designing of an application. The real world scenarios and customer needs are mapped to models for an implementation. This subject presents an object oriented approach to software development. It facilitates to build a language independent design. Modeling is an essential part of large software projects. Modeling promotes better understanding of requirements, design a solution to the problem and then software implementation. Graphical notations used to model a variety of systems help the developer to visualize a problem before implementation. Object Oriented Modeling is more than just a way of programming

General Objectives:

Student will be able to

- 1. Understand object oriented concepts
- 2. Capture high level requirement into modeling concepts
- 3. Ensure user's need
- 4. Create custom UML profile to accurately model different system domains

'G' Scheme



Theory:

Theory: Topic and Contents	Hours	Marks
Topic 1:Importance of Modeling		
Specific Objectives:		
> State importance of modeling		
> State principles of modeling		
Contents:		
Object Orientation		
 Object Oriented Development and Themes - OO methodology, 	0.6	1.0
Three Models	06	16
 OO Themes: Abstraction, Encapsulation, Combining data and 		
behavior		
 Modeling as Design techniques - Brief overview of OMT by 		
Rumbaugh, Importance of Modeling, Four principles of Modeling		
• Introducing the UML – overview, conceptual model, architecture,		
software development lifecycle		
Topic 2: Class Modeling		
Specific Objectives:		
Define objects and classes		
Define relationship among classes		
Draw Class diagrams		
Contents:		
2.1 Object and Class Concepts (12M)		
 Objects, Classes, Class Diagrams 		
 Values and Attributes 		
 Operations and Methods 		
 Link and Association concepts -Links and Associations, 		
Multiplicity, Association and Names, Ordering ,Association	12	24
Classes, Qualified Association	12	24
 Generalization and Inheritance -Use of Generalization, Sample 		
Class Model		
2.2 Multiplicity, Aggregation and Object Modeling (12M)		
 Multiplicity, Aggregation 		
Aggregation Versus Association		
 Propagation of operations 		
 Multiple Inheritance ,Metadata and Constraints-Metadata, 		
Constraints on objects and links		
Object modeling		
Object instances		
Sample Object Model		
Topics 3: Basic Behavioral Modeling		
Specific Objectives:		
Define relationship among use cases		
> Draw use case diagrams		
Draw sequence diagrams		
Contents:	12	24
3.1 Use case Diagram (12M)		
• Notations for Use case diagram – use cases, Actors, Communication		
lines, System boundaries		
• Use case relationships - Include and extend, Use case generalization		
Sample use case diagrams		

Total	48	100
Sample Deployment diagram		
instances, communication between nodes,		
 Notations for Deployment diagram - nodes, artifacts, node 		
5.2 Deployment Diagram (8M)		
Sample Component Diagram		
ports, connectors		
 Notations for component Diagram - component and interfaces, 	06	12
5.1 Component Diagram (4M)	0.0	10
Contents:		
> Draw deployment diagram		
> Draw component diagram		
Define components, nodes		
Specific Objectives:		
Topics 5: Architectural modeling		
Sample state diagram		
 Nested state diagram, concurrent / composite state diagram 		
conditions, activity, event,		
Notations for State diagram - initial state, final state, transitions and		
4.2 State Diagram (12M)		
 Sample Activity Diagram 		
 Doing multiple tasks at the same time -Swim lanes 		
initialization and completion, Decisions, Join and fork	12	24
Notations for Activity Diagram - Actions and Activity nodes,		
4.1 Activity Diagram (12M)		
Contents:		
 Draw activity diagram Draw state chart diagram 		
 Define communication among activities Draw activity diagram 		
Specific Objectives:Define communication among activities		
Topics 4: Advanced Behavioral Modeling		
Sample sequence diagrams		
Structured control - optional, conditional, parallel, loop execution		
asynchronous messages, return message, create and destroy message		
events, Activation Bars, signals, message arrows, synchronous and		
 Notations for Sequence diagram – Objects / Participants, Time, 		
37		

Skills to be developed:

Intellectual Skills: Students will be able

- > To apply different logic to solve given problem.
- ➤ To apply the UML to solve a number of common modeling problem
- > To model system from concept to executable artifacts using object oriented techniques.

Motor Skills:

- > Proper handling of computer system
- > Developing art of technical drawing

List of Practical:

Analyze and design the UML diagrams for the following systems (minimum 3)

- 1. ATM system
- 2. Railway/Airline reservation system
- 3. Library management system
- 4. Hospital management system and other similar systems

Learning Resources:

1. Books:

Sr. No.	Author	Title	Publisher
1	Blaha and Rumbaugh	Object oriented modeling and design with UML 2.0 (second edition)	Pearson
2	Booch, Rumbaugh, Jacobson	The unified modeling language user guide (second edition)	Pearson education
3	Miles and Hamilton	Learning UML 2.0	SPD O'REILLY

2. Websites:

- 1. http://www.uml-diagrams.org/index-examples.html (refer for case studies)
- 2. http://www.tutorialspoint.com/uml/uml_class_diagram.htm
- 3. http://math-cs.gordon.edu/courses/cs211/ATMExample/
- 4. http://uml-tutorials.trireme.com/

Course Name: Diploma in Computer Technology

Course Code : CM
Semester : Sixth

Subject Title: Advanced Database Management (Elective)

Subject Code: 17631

Teaching and Examination Scheme:

Tea	Teaching Scheme Examination Scheme							
TH	TU	PR	PAPER HRS	TH	PR	OR	TW	TOTAL
03		02	03	100			25@	125

NOTE:

> Two tests each of 25 marks to be conducted as per the schedule given by MSBTE.

> Total of tests marks for all theory subjects are to be converted out of 50 and to be entered in mark sheet under the head Sessional Work (SW).

Rationale:

In the present era, it is very essential to develop and arrange data in such a way that it solves a complex problem efficiently. Advanced database management is a subject which gives emphasis on managing the data which is available on internet. The students will be able to handle, manage and transform online data in a secure environment and gain the knowledge of emerging database technology such as multimedia database, digital library database and mobile database.

General Objectives:

To develop following skills:

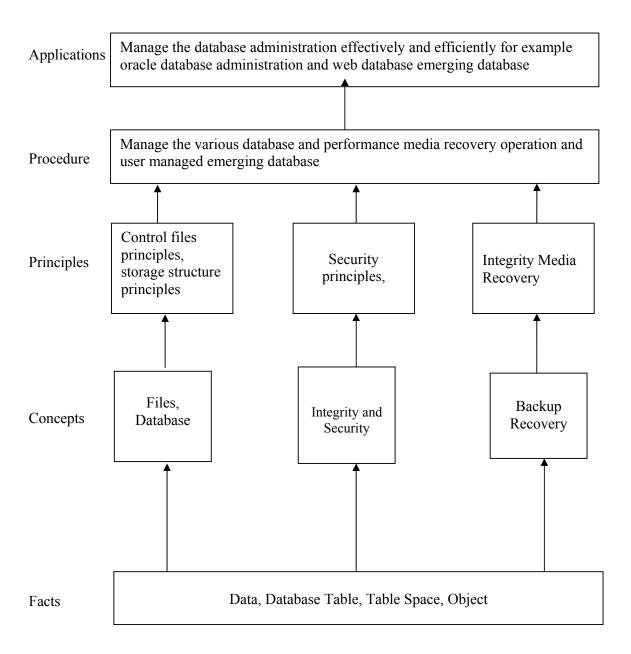
Intellectual skills:

- 1. To learn the installation of oracle 8i or Higher Versions.
- 2. To learn system and object privileges.
- 3. To know database backup and recovery.
- 4. To understand emerging databases.
- 5. To understand the database application development.

Motor skills:

1. Proper installation of oracle 8i or Higher Versions.

'G' Scheme



Theory: Contents

Topic No.	Content	Hours	Marks
110.	Introduction to Database Management System		
	Specific Objectives:		
	To study the basics of DBMS.		
	➤ To understand the concept of parallel & distributed DBMS.		
	➤ To understand the Architecture of DBMS.		
	To understand the background processes.		
	1.1 Definition of DBMS		
	1.2 Benefits of DBMS		
	1.3 Introduction to Database system		
	Overview of parallel DBMS		
	Distributed DBMS		
	Advantages of Distributed DBMS		
1	1.4 Oracle database architecture	08	16
1	Logical structure	08	10
	Physical structure		
	1.5 System Global Area (SGA)		
	 Database buffers cache 		
	Redo log buffers		
	Shared pool		
	1.6 Program Global Area (PGA)		
	Background processes		
	System Monitor (SMON)		
	 Processes Monitor(PMON) 		
	 Database Writer(DBWR) 		
	• Log Writer(LGWR)		
	ARCHiver		
	Table space, user management and database security		
	Specific Objectives :		
	To understand how to manage the users.		
	To use the system privileges.		
	To use the object Privileges.		
	➤ To use Revoking Privileges given. 2.1 Creating table spaces		
	Table spaces		
	Oracle system table space Create table space		
2	Create table space Creating a table space using SOL plus	10	20
	Creating a table space using SQL plus And diffusing Existing Hear pageword		
	2.2 Modifying Existing User password		
	2.3 Managing user in oracle • Privileges		
	System Privileges Object Privileges		
	Object Privileges Granting Privileges		
	Granting Privileges Preferencing a table Palenging to Another User		
	Referencing a table Belonging to Another User Creating Privileges when Creates has been given CRANT.		
	Granting Privileges when Grantee has been given GRANT Privileges		
	Privilege		

	Revoking Privileges Given		
	Revoking Permissions Using the REVOKE Statement		
	• Roles		
	2.4 Creating A DBA User.		
	2.5 Database Security		
	 Goals of Database Security 		
	 Threats to Database Security 		
	 Types of Database Security Issues 		
	 Discretionary Access Control 		
	 Granting & Revoking Privileges 		
	 Audit Trails 		
	 Mandatory Access Control 		
	Backup and Recovery		
	Specific Objectives:		
	To understand the importance of database backup.		
	To understand the need of database recovery.		
	To learn different recovery techniques.		
	3.1 Introduction		
	3.2 Database backup		
	3.3 Why plan backup?		
	3.4 Hardware protection and redundancy		
	3.5 Transaction logs		
	3.6 Importance of backup		
	3.7 Database Recovery		
	3.8 Data storage		
3	3.9 Causes of failure	10	20
	3.10 Recovery concepts and terminology		
	3.11 Recovery facilities		
	Backup mechanism		
	• Logging		
	• Check points		
	3.12 Recovery Techniques		
	Deferred update		
	Immediate update		
	Shadow paging		
	3.13 Detached transaction Actions		
	3.14 Recovery in multi-database system		
	3.15 Database recovery from catastrophic failures		
	Emerging Database Technologies		
	Specific Objectives:		
	To understand internet database		
	To learn the concept of multimedia database		
	Detailed study of the mobile database		
	4.1 Introduction		
4	4.2 Internet Databases	12	24
	Internet buttless Internet technology	12	∠ 1
	 World Wide Web technology 		
	 Advantages and disadvantages of web databases 		
	4.3 Digital Libraries		
	Introduction to digital libraries Components of digital libraries		
	Components of digital libraries		

	Total	48	100
	Data mining application		
	Data mining techniques		
	6.6 Data mining		
	6.5 Some characteristics of data warehouse data		
	6.4 Data warehouse architectures		
	6.3 Data warehousing success		
	6.2 The need for data warehousing		
6	6.1 Basic concepts of data warehousing	04	08
	➤ To learn the data mining tools		
	To understand the architecture of data warehousing		
	To know the success of data warehousing		
	To know the need of data warehousing		
	To understand the basic concept of data warehousing		
	Specific Objectives:		
	Introduction to data warehousing and data mining		
	5.5 Key benefits of three tier application		
	5.4 Key consideration in three tier applications		
	(JSP)		
	 Database access from java program 5.3 Three tier Application using Java Server Pages web application 		
	 Partitioning on application 5.2 Database in a two tier architecture 		
3		04	12
5	To create three tier web application using java 5.1 Client - Server Architecture	04	12
	To know the key components of web application To create three tier web application using java		
	application in java To know the key components of web application		
	· ·		
	 To learn the components of client - server system To identify the difference between two tier and three tier 		
	Specific Objectives: To learn the components of client server system		
	Database Application Development Specific Objectives:		
	 Mobile DBMS Commercial mobile databases 		
	Characteristics of mobile computingMobile DBMS		
	Architecture of mobile databases		
	 Multimedia database applications 4.5 Mobile databases 		
	Multimedia database queries Multimedia database applications		
	Multimedia Databases Multimedia sources		
	 Potential benefits of digital libraries 4.4 Multimedia Databases 		
	Database for digital libraries Petential benefits of digital libraries		
	Access to digital libraries		
	 Technical developments in digital fibraries Technical Areas in digital libraries 		
	 Technical developments in digital libraries 		

Practical Contents:

- Students must also do a mini project covering practical knowledge gained in the subject & submit a brief project report in manual/work book. This report should also include the importance of the project from industry point of view.
- Experiments including mini project shall be stored in the CD and updated after every practical session.
- Students shall maintain a manual/work-book giving details of the work-carried out during every practical session.
- Assessment shall be done based on the manual/work-book and the CD. This CD along with manual/work book shall be submitted as term-work.

List of Practical:

Sr. No.	Title of Experiment	No. of Hours
1	Demonstration of Installation of Oracle Database Softwares.	02
2	Create a database SQL plus & with Database Control & viewing parameters with database control.	02
3	Use Enterprise manager to create alter & drop a table space.	02
4	To enterprise manager to grant system & object Privileges.	02
5	Create & User Password profiles.	02
6	Run a whole database backup & backup the control file to trace with SQL plus & manage Recovery management backups.	04
7	Recovery the data from loss of control file & multiplex online redo log fill.Recovery a lost of multiplexed online log file and recovery the data from loss of non critical data files.	04
8	Implementation of accessing database from a java program.	04
9	Application on Dynamic web Pages.	04
10	Case study - Data warehousing Or Mini Project on any other topic.(Use Java)	06

Learning Resources:

Books:

Sr. No.	Author	Title	Publisher
1	Sharnam Shah, Vaishali Shah	Oracle for Professionals	SPD
2	Shio Kumar Singh	Database Systems	Pearson
3	Alexis Leon, Mathews Leon	Database Management System	LeonVIKAS
4	Jeffery A. Hoffer V. Ramash, Heikki Topi	Modern Database Management	Pearson

Websites:

www.wielyIndia.com www.javacoffeebreak.com/articles/jdbc w.e.f Academic Year 2012-13

Course Name : Computer Engineering Group

Course Code : CO/CD/CM

Semester : Sixth for CO/CM and Seventh for CD

Subject Title : Linux Programming

Subject Code : 17816

Teaching and Examination Scheme:

Teaching Scheme			Examination Scheme					
TH	TU	PR	PAPER HRS	TH	TH PR OR			TOTAL
01		04		-	50#		25@	75

NOTE:

- > Two tests each of 25 marks to be conducted as per the schedule given by MSBTE.
- > Total of tests marks for all theory subjects are to be converted out of 50 and to be entered in mark sheet under the head Sessional Work (SW).

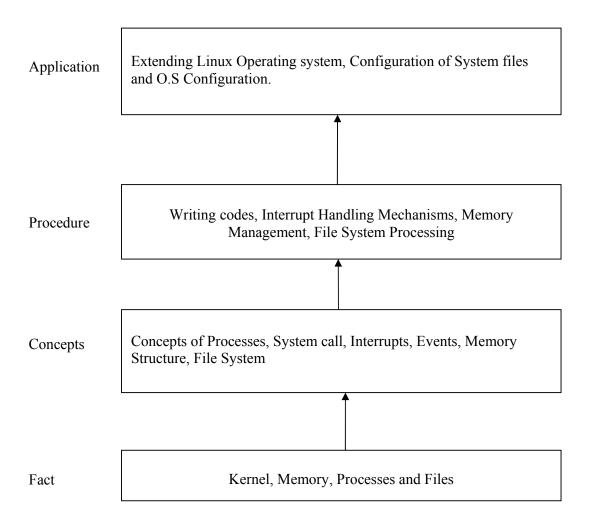
Rationale:

Linux is one of the most successful open source operating system which includes all the features of modern operating systems like virtual memory, virtual file systems, lightweight processes, signals, inter process communications etc. Linux is well supported and demand for Linux programmer is increasing. This subject aims at extending the knowledge of operating systems and give students exposure to Kernel and system calls. Probing beyond the superficial features, students will get valuable insights into how things really work inside their machine. Thus Advanced Linux programming aims at giving students practice of writing codes that directly talk to the kernel.

General Objectives:

Students will be able to

- 1. Understand Kernel Basics.
- 2. Understand use of System Calls.
- 3. Understand file operations as carried by Linux O.S.
- 4. Understand Memory Management Basics, processes and process handling.
- 5. Understand interrupt handlers and exception handling.



Contents:

Sr. No.	Name of Topic/Sub topic	Hrs
	Linux Shell and Commands Overview	
	Objectives:	
	Describe shell and its basic.	
	Implement process related commands.	
	Mount and Unmount media.	
	1.1 About Linux	
	Looking in to the Linux kernel	
	The GNU Utilities	
	The Linux Desktop environment	
	1.2 Linux Distributions	
	Core Linux distribution	
	Specialized Linux distribution	
	The Linux console	
1	1.3 Monitoring Program	02
	Peeking at the processes	
	Real time process monitoring	
	Stopping processes	
	1.4 Monitoring Disk Space	
	Monitoring media	
	Using the df command	
	Using the du command	
	1.5 Working with the data Files	
	Storing Data	
	Searching the Data	
	Compressing Data	
	Archiving Data	

Sr. No.	Name of Topic/Sub topic	Hrs
	Environment Variables and File permissions	
	Objectives:	
	➤ Implement Set and unset Local and Global Environment Variables.	
	State special files and utilities to track and manage user accounts.	
	State special files and utilities to track and manage groups.	
	Describe use of Linux File security system.	
	2.1 Environment variables	
	Global environment variables	
	Local environment variables	
	Setting Environment Variables	
	Setting Local environment variables	
	Setting Global environment variables	
	2.2 Removing Environment Variables	
	Default Shell Environment Variables	
	Setting the PATH Environment Variables	
	2.3 Local System Environment Variables	
2	Logging Shell	02
2	Interactive Shell	02
	Non- Interactive Shell	
	Variable Arrays, Using Command Aliases	
	2.4 Linux Security	
	The /etc/passwd file ,The /etc/shadow file	
	Adding a new user, Removing the user	
	Modifying the user	
	2.5 Using Linux Groups	
	The /etc/group file	
	Creating New group	
	Modifying group	
	2.6 Decoding File Permission	
	Using File Permission symbols	
	Default File Permission	
	Changing Security Setting	
	Changing permission	
	Changing ownership and sharing files	

Sr. No.	Name of Topic/Sub topic	Hrs
	Script Building and Conditional Commands	
	Objectives :	
	Write and execute script files.	
	Use Input-Output Redirection and pipes.	
	Use Mathematical Operations in a shell script.	
	3.1 Using Multiple Commands, Creating a Script File	
	Displaying Messages	
	3.2 Using Variables	
	Environmental Variables, User Variables	
	The back tick	
	3.3 Redirecting Input and Output	
	Output Redirection, Input Redirection	
	Pipes	
	3.4 Performing Math	
	The expr command ,Using brackets	
3	A floating-point solution	04
	Existing the script	
	Checking the exit status	
	The exit command	
	3.5 Working with the if-then Statement	
	The if-then-else Statement	
	Nesting ifs	
	3.6 The test Command	
	Numeric comparisons	
	String comparisons	
	File comparisons	
	3.7 Compound Condition Testing	
	Advanced if-then features	
	Using double parentheses	
	Using double brackets	
	The case Command	

Sr. No.	Name of Topic/Sub topic	Hrs
	Looping commands and Working with User Input	
	Objectives :	
	Use iterations in shell script.	
	Use structured commands to control the flow of shell script.	
	Write script for handling command line parameter.	
	Write script for interacting with the user.	
	4.1 The for Command	
	Reading values in a list, Reading complex values in a list	
	Reading a list from a variable	
	Reading a value from command	
	Changing The field separator	
	Reading the directory using the wildcards	
	4.2 The while Command	
	Basic while formats	
4	Using multiple test command	0.4
4	The until command	04
	Nesting Loops	
	Looping on File Data	
	Controlling the loop	
	The break command	
	The continue command	
	Processing the Out of a Loop	
	4.3 Command Line Parameters	
	Reading parameter	
	Reading the program name	
	Testing parameter	
	4.4 Special Parameter Variable	
	Counting parameters	
	Grabbing all the data	
	Being shifty	

Sr. No.	Name of Topic/Sub topic	Hrs
	Presenting data and Creating functions	
	Objectives:	
	Use data redirection to the file.	
	Create own redirection.	
	Build basic screen functions.	
	> Create function library.	
	5.1 Understanding Input and Output	
	Standard file description	
	Redirecting errors	
	Redirecting Output in script	
	5.2 Creating your Own Redirection	
	Creating output file descriptors	
	Redirecting file description	
	Creating a read /write file description	
	Closing file description	
	Listing Open file description	
	5.3 Suppressing Command Output	
5	Using Temporary	02
3	Creating a local temporary file	02
	Creating a temporary file in /tmp	
	Creating a local temporary directory	
	Logging Message	
	5.4 Basic Script Function	
	Creating Function	
	Using function	
	Returning value The default exit status	
	Using the return command	
	Using function Output	
	5.5 Using a Variable Function	
	Passing parameter to a Function	
	Handling Variable in a Function	
	Array Variable And Function	
	Passing Array to a Function	
	Returning Array from Function	
	Function Recursion	

Sr. No.	Name of Topic/Sub topic	Hrs
	Using sed and gawk, Writing Scripts for System Administrator	
	Objectives:	
	Use sed and gawk tools to manipulate contents of text files.	
	Use command line editor for working with text elements.	
	➤ Write script for system administration.	
	6.1 Text manipulation	
	The sed editor	
	The gawk program	
6	6.2 The sed Editor Basic	02
	More substitution option	
	using address	
	Deleting line	
	Inserting and appending text	
	Changing line	
	The transfer command	
	Printing revisited	
	Using files with sed	
	Tot	al 16

List of Practicals:

Intellectual Skills

- 1. Implement various Linux commands.
- 2. Create user accounts and assign various permission
- 3. Write shell scripts

Motor Skills

Effective use of computer system and proper use of Linux operating system

Sr. No.	Title of Experiment	No. of Hours
1	 Implement following commands with their options: ps and kill. df and du. mount and umount. 	04
2	Implement grep and tar.	04
3	Implement setting of global and local environment variable, shell environment variables.	04
4	 Create users, groups .Set permissions and ownership. View the /etc/passwd file and describe its syntax. View the /etc/shadow file and describe its syntax. View the /etc/group file and describe its syntax. 	04
5	Implement setting up and releasing of special permissions (SGID, SUID and sticky bit) and state their effects.	04
6	Implement I/O Redirection and Pipes.	04

	Write shell script to demonstrate use of conditional and loop control statements.	
	 Write a shell script that shows effects of quotes on the 	
7	Output of a variable.	06
	Write a shell script that looks through all the files in the	
	current directory for the string POSIX and then prints the	
	name of these files to the standard output.	
	Write shell script to implement following test commands:	
8	 For string comparisons. 	06
8	 For numeric comparisons. 	00
	For file comparisons	
	Write shell script that:	
	 Uses command line parameters. 	
9	 Counts number of parameters. 	04
	 Implements shift command. 	
	 Implements processing option with parameter values. 	
	Write shell script:	
10	 To implement redirection of Input script. 	06
10	 For redirecting file descriptors. 	00
	 Creating input file descriptor. 	
11	Practice sed editor and gawk utility.	06
	Write a shell script using functions. Modify it to handle	
	function with parameters, function returning values.	
12	 Write shell script for handling array variables. 	06
	 Write shell script that uses function returning true or false 	
	result.	
	 Write a shell script which checks disk space and store the 	
13	value to the variable and display it.	06
1.5	• Write a shell script that tests connectivity with the PCs whose	00
	IPs are provided as command line parameters.	
	Total	64

Learning Resources:

Books:

Sr. No.	Author	Title	Publisher
1	Richard Blum	Linux: Command Line and Shell Scripting	Wiley India
2	Richard Pearson	Linux : Complete Reference	Tata McGraw Hill
3	Jon Emmons Terry Clark	Easy Linux Commands	SPD Publication
4	Neil Mathew	Beginning Linux Programming	Wiley India

w.e.f Academic Year 2012-13 'G' Scheme

Course Name: Computer Engineering Group

Course Code: CO/CM/IF/CW/CD

Semester : Sixth for CO/CM/IF/CW and Seventh for CD

Subject Title: Industrial Projects

Subject Code: 17817

Teaching and Examination Scheme:

Teaching Scheme				Examinati	on Scheme			
TH	TU	PR	PAPER HRS	TH	PR	OR	TW	TOTAL
		04				50#	50@	100

Rationale:

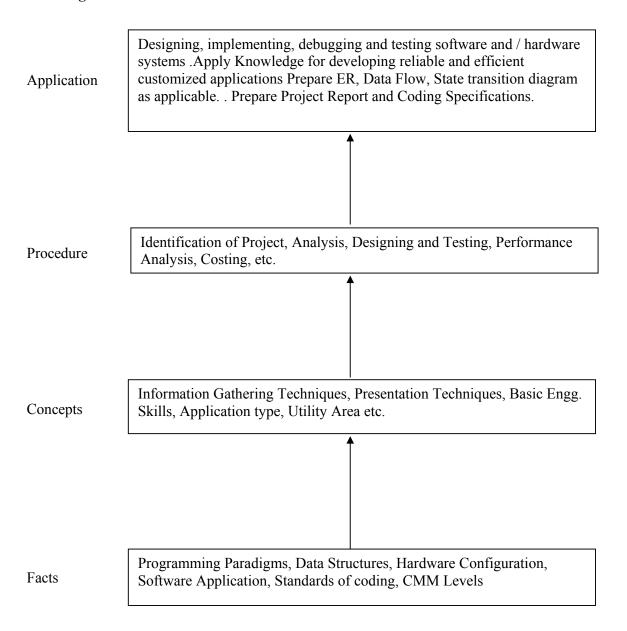
In the field of Computer and Information Technology various technologies (hardware and Software) needs to be integrated and proper paradigms needs to be implemented to develop any kind of computer applications. Hence it becomes essential to get hands on experience for developing industrial applications. This subject is essential to understand the implementation of the system development process i.e. analyse, design, coding, debugging and testing. This will help the students to acquire skills and attitudes to work as programmer, Network administrator and Technical assistant.

Furthermore the student will be able to find out various sources of technical information and develop self-study techniques to prepare a project and write a project report.

General Objectives:

The students should be able to:

- 1. Work in Groups, Plan the work, and Coordinate the work.
- 2. Develop leadership qualities.
- 3. Develop Innovative ideas.
- 4. Practically implement the acquired knowledge.
- 5. Develop basic technical Skills by hands on experience.
- 6. Document and Write project report.
- 7. Develop skills to use latest technology in Computer/Information Technology field.
- 8. Analyse the different types of Case studies.
- 9. Testing of software and hardware.
- 10. Maintaining systems and accessories.



Note: 1. One Project from any one of the following groups.

2. Form a group of maximum four students.

Contents:

Two hours should be allotted for giving the Instructions for preparing a Project Report (Refer Guideline Document for Format of Project Report)

Croun	Projects
Group	· ·
Software Oriented projects	 Develop Application Software for Hotels / Hospital / Shopping Mall / Cinema Theatre / Commercial Complex / Educational Institute / Industrial Complex / utility services on Mobile / smart phones, mobile phone games, GIS, GSM, CDMA coding for various applications. Develop In-house Systems. Case Studies Related to Industries - Operation / Maintenance / Repair and Fault Finding. (Refer Guideline Document). Develop Information Processing System. Develop Web Based Applications using Web Technologies. Develop Network monitoring system. Develop System Program based system like compilers, editors, spreadsheets, mini database systems. Develop mobile phone based software to transfer pathological data to smart phone of Doctor to take second opinion before prescription Design and Implement Disaster Management software by taking help from Gigapan images which are coming from floated cameras in the cyclones. Design and implement software to check virus and malware of mobile phones Design local language operating system/Graphical User Interface for Tablet PC. Design wearable computers for the physically challenged person. We are assuming that due some accident persons vision is blurred. Here microphone should whisper in the ear of this person by taking input from camera images and anaysing and recognizing places and persons. Here we are assuming wearable computer means with spectacle mountable monitors and wallet size CPU.
Hardware Oriented projects	 Develop Intrusion Detection System(IDS) and Intrusion Prevention System(IPS) Develop Speech Recognition System. Focus should be on Machine learning. Develop Image Processing Systems. Develop Expert Systems. Here use cognative concept. Develop Artificial Intelligence based Systems. Use neural network concept here. Develop various types of Interfacing Applications. Develop device Controllers. Design and implement energy saving devices for example people sensing fans and auto-off at the railway station, bus station Holiday sensing traffic light controllers, which will modify automatically traffic lights time according to number of vehicles. We are assuming on holidays traffic is heavy.

	10. Create panoramic images using Gigapan cameras. This camera is		
	giving various frames.		
	11. Design automatic human body vital parameters by sensors to dignose the human.		
	12. Design cheaper night vision camera suitable for military operations.		
	Keep program in the microcontrollers to process images.		
	13. Design operating system for washing machine or refrigerator. This is		
	based on RTOS.		
	Seminar on any relevant latest technical topic based on latest research, recent		
Seminar	trends, new methods and developments in the field of Computer Engineering		
	/ Information Technology.		

Learning Resources:

1. Magazines:

Sr. No.	Magazines
1.	IEEE Transactions/Journals
2.	Computer Today.
3.	PC Quest.
4.	Data Quest
5.	Any Journal Related to Computer/Information Technology/Electronics field.
6.	Computer World
7.	Chip
8.	IT World

2. Website:

Using any search engine, such as http://www.google.co.in/ the relevant information can be searched on the Internet.

w.e.f Academic Year 2012-13

Course Name: Computer Engineering Group

Course Code: CO/CM/IF/CW/CD

Semester : Sixth for CO/CM/IF/CW and Seventh for CD

Subject Title: Entrepreneurship Development

Subject Code: 17818

Teaching and Examination Scheme:

Teaching Scheme				Examinati	on Scheme			
TH	TU	PR	PAPER HRS.	TH	PR	OR	TW	TOTAL
01	01						25@	25

Rationale:

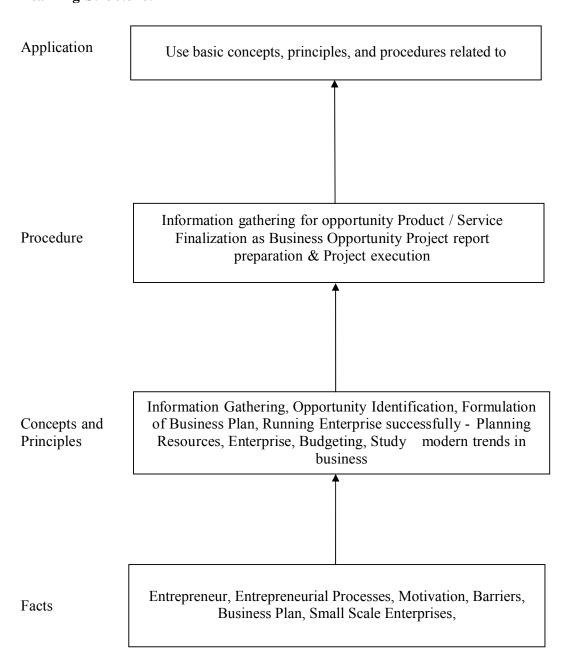
Globalization, liberalization & privatization along with revolution in Information Technology, have thrown up new opportunities that are transforming lives of the masses. Talented and enterprising personalities are exploring such opportunities & translating opportunities into business ventures such as-BPO, Contract Manufacturing, Trading, Service sectors etc. The student community also needs to explore the emerging opportunities. It is therefore necessary to inculcate the entrepreneurial values during their educational tenure. This will help the younger generation in changing their attitude and take the challenging growth oriented tasks instead of waiting for white- collar jobs. This subject will help in developing the awareness and interest in entrepreneurship and create employment for others.

Objectives:

Students will be able to

- 1) Identify entrepreneurship opportunity.
- 2) Acquire entrepreneurial values and attitude.
- 3) Use the information to prepare project report for business venture.
- 4) Develop awareness about enterprise management.

'G' Scheme



Topic	Name of Topic	Hours
	Entrepreneurship, Creativity & Opportunities	
01	 Concept, Classification & Characteristics of Entrepreneur Creativity and Risk taking, Risk Situation, Types of risk & risk takers. Business Reforms. Process of Liberalization. Reform Policies. Impact of Liberalization. Emerging high growth areas. Business Idea Methods and techniques to generate business idea. Transforming Ideas in to opportunities transformation involves Assessment of idea &Feasibility of opportunity 	03
	SWOT Analysis	
02	 Information and Support Systems Information Needed and Their Sources: Information related to project, Information related to support system, Information related to procedures and formalities Support Systems Small Scale Business Planning, Requirements. Govt. & Institutional Agencies, Formalities Statutory Requirements and Agencies. Market Assessment	02
03	 Marketing - Concept and Importance Market Identification, Survey Key components Market Assessment 	02
04	Business Finance • Cost of Project • Sources of Finance • Assessment of working capital • Product costing • Profitability • Break Even Analysis • Financial Ratios and Significance > Business Account • Accounting Principles, Methodology • Book Keeping • Financial Statements • Concept of Audit	03

	Business Plan & Project Report			
	Business plan steps involved from concept to commissioning			
	Activity Recourses, Time, Cost			
	Project Report			
	Meaning and Importance			
	 Components of project report/profile (Give list) 	03		
05	5.1) Project Appraisal	02		
	1) Meaning and definition			
	2) Technical, Economic feasibility			
	3) Cost benefit Analysis			
	Enterprise Management And Modern Trends			
	Enterprise Management:			
	 Essential roles of Entrepreneur in managing enterprise 			
	 Product Cycle: Concept and importance 			
0.6	 Probable Causes Of Sickness 	0.2		
06	 Quality Assurance: Importance of Quality, Importance of testing 	03		
	E-Commerce: Concept and Process			
	➤ Global Entrepreneur			
	 Assess yourself-are you an entrepreneur? 			
	 Prepare project report and study its feasibility. 			
	Total	16		

List of Assignments:

- 1. Write the SWOT Analysis required for an successful entrepreneur.
- 2. Collect the required information, formalities and supporting systems for starting a small scale business.
- 3. Collect information regarding key parameters required for market analysis of an electrical industry.
- 4. Search for current available sources of finance to start a new business and write a report.
- 5. Write a report on different accounting methods, financial statements and audit.
- 6. Write a report on preparing a good business plan.
- 7. Collect information on E-commerce system and write a report on how it is useful for entrepreneurs.
- 8. Prepare a report on how to become a successful entrepreneur?

Learning Resources:

1) Books:

Sr. No.	Author	Title	Publisher
1	J. S. Saini B. S. Rathore	Entrepreneurship Theory and Practice	Wheeler Publisher, New Delhi
2	Prepared by Colombo plan staff college for Technician Education.	Entrepreneurship Development	Tata Mc Graw Hill Publishing co. ltd. New Delhi.

3	J. B. Patel D. G. Allampally	A Manual on How to Prepare a Project Report	EDI STUDY MATERIAL Near Village Bhat , Via Ahmadabad Airport & Indira Bridge, P.O. Bhat	
4	Gautam Jain Debmuni Gupta	New Initiatives in Entrepreneurship Education & Training	382428 , Gujrat,IndiaP.H. (079) 3969163, 3969153 E-mail : ediindia@sancharnet.in/olpe@ediin dia.org Website : http://www.ediindia.org	
5	Schaper, Michael Volery	Entrepreneurship- Small Business	Wiley India,2011	
6	Alpana, Trehan	Entrepreneurship	Dreamtech, 2011	